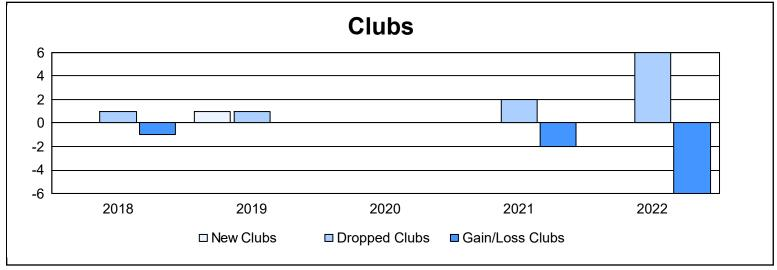
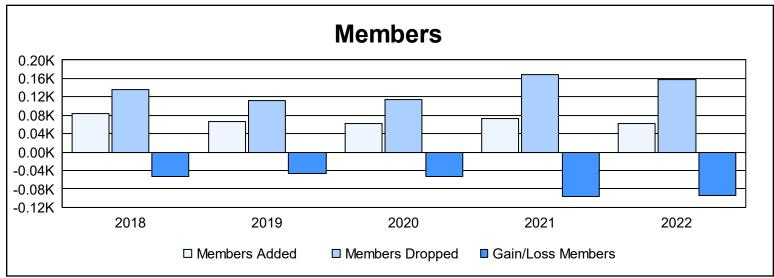
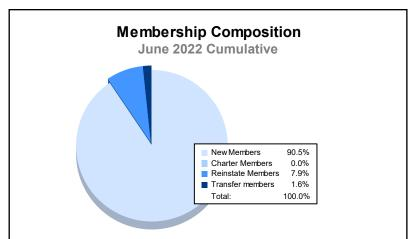
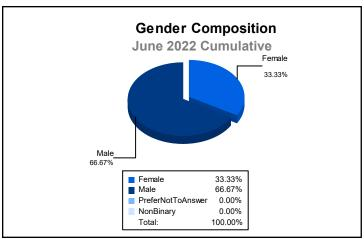
District 9 SE As of June 2022 Cumulative

Year	New Clubs	Dropped Clubs	Gain/ Loss Clubs	New Members	Charter Members	Reinstate Members	Transfer Members	Total Member Added	Total Members Dropped	Gain/ Loss Members
2017-2018	0	1	-1	80	0	4	0	84	136	-52
2018-2019	1	1	0	40	23	2	1	66	112	-46
2019-2020	0	0	0	54	1	2	5	62	114	-52
2020-2021	0	2	-2	69	0	4	0	73	169	-96
2021-2022	0	6	-6	57	0	5	1	63	158	-95
Average	0	2	-2	60	5	3	1	70	138	-68









MBR0065 Page 2 of 2 5/5/2023 1:38:58PM